

National Achievement Test FINDINGS 2023 PUNJAB

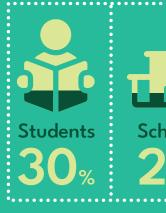


The National Achievement Test (NAT) is a sample-based assessment that is envisioned to take place every two years in a range of subjects at Grade 4 and Grade 8 level in Pakistan. It is conducted by the National Assessment Wing (NAW) of the Pakistan Institute of Education (PIE), with support from provincial and area education departments. This document provides a snapshot of the findings of NAT 2023 in Punjab to inform the provincial school departments' programming and reforms.





Out of which, over 7,000 students participated from 376 public schools in Punjab





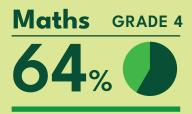
NAT captures the learning environment

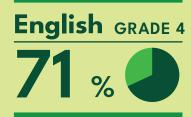
- Academic assessment on **English**, **Urdu**, as well as **Maths** for Grade 4, and **Maths** and **Science** for Grade 8
- Perception surveys with headteachers, teachers, parents and students enrolled in Grade 4 and 8

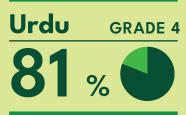



NAT results: students scored the least in Maths and Science

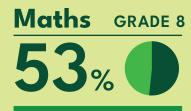
Average student score percentages for Grade 4 and Grade 8, by subject









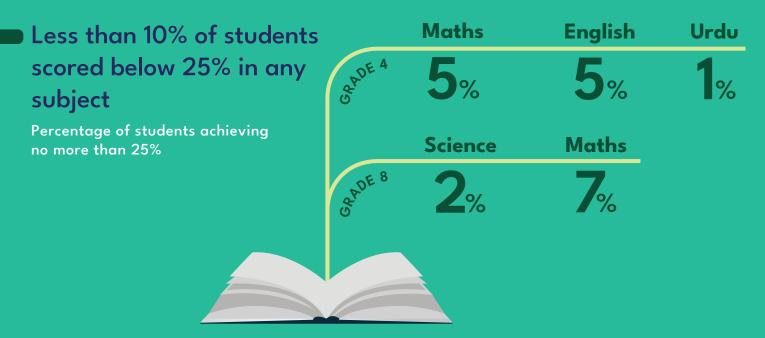




The overall performance in Punjab was relatively better across all grades and subjects compared to the other provinces. Although further improvement is still needed in Maths and Science

Grade 8 students on average scored 64% in Science

Students at Grade 4 level perform better in Urdu (81%) compared to English (71%)

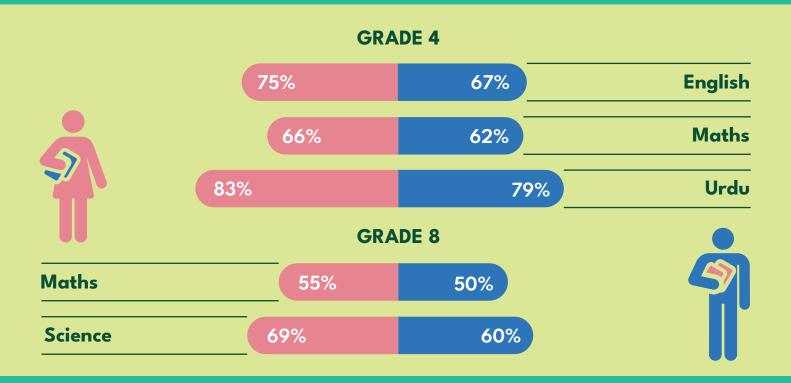


5% of the students assessed in Grade 4 and **7**% assessed in Grade 8 scored 25% or below in the Maths assessment

5% of the students assessed in English scored less than 25%

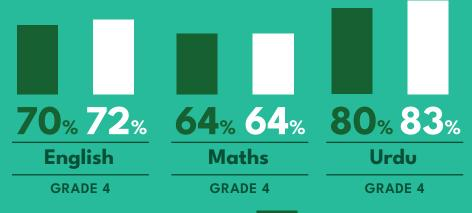
Girls scored higher than boys

Average student scores for Grade 4 and Grade 8, by subject & gender

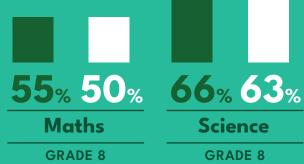


Girls outperform boys in all subjects and grades, including Maths, where nationally, girls and boys achieved similar scores on average

 Grade 8 students performed better in rural schools for Maths assessments

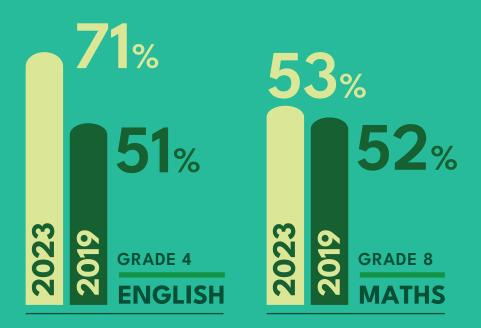








Student performance improved in English compared to 2019



Students scored the least in Statistics and Probability in Grade 4 Maths

Average scores in the weakest content domain for Punjab compared to the national average

Students in Punjab **Students Nationally Maths** Urdu **English GRADE 4 GRADE 4 GRADE 4 Statistics and Probability** Reading & Critical Thinking Skills Grammar 3%57% **57% 43**% **Maths Science GRADE 8 GRADE 8 Statistics and Probability** Earth and Space Sciences 2%33%

Technical Assistance Provided by